

Forward-Looking Statement

To the extent that statements contained in this presentation are not descriptions of historical facts, they may be deemed to be forwardlooking statements under the Private Securities Litigation Reform Act of 1995. These statements are based on current expectations, forecasts, assumptions and other information available to NextCure as of the date hereof. Forward-looking statements include statements regarding NextCure's expectations, beliefs, intentions or strategies regarding the future and can be identified by forward-looking words such as "may," "will," "potential," "expects," "believes," "intends," "hope," "towards," "forward," "later" and similar expressions. Examples of forward-looking statements in this presentation include, among others, statements about the development plans for our products, statements about the progress and evaluation and expected timing of results of NextCure's ongoing or planned clinical trials, expectations regarding the potential benefits, activity, effectiveness and safety of our research stage, preclinical stage, and clinical stage therapeutic candidates, NextCure's financial guidance, expected upcoming milestones, and NextCure's plans, objectives and intentions with respect to the discovery and development of therapeutic products. Forward-looking statements involve substantial risks and uncertainties that could cause actual results to differ materially from those projected in any forward-looking statement. Such risks and uncertainties include, among others: the impacts of the COVID-19 pandemic on NextCure's business, including NextCure's clinical trials, third parties on which NextCure relies and NextCure's operations; positive results in preclinical studies may not be predictive of the results of clinical trials; NextCure's limited operating history and no products approved for commercial sale; NextCure's history of significant losses; NextCure's need to obtain additional financing; risks related to clinical development, marketing approval and commercialization; the unproven approach to the discovery and development of product candidates based on NextCure's discovery platform; and dependence on key personnel. More detailed information on these and additional factors that could affect NextCure's actual results are described in NextCure's filings with the Securities and Exchange Commission (the "SEC"), including in Item 1A of NextCure's most recent Form 10-K, subsequent Form 10-Q and elsewhere in the Company's filings with the SEC. You should not place undue reliance on any forward-looking statements. Forward-looking statements speak only as of the date of this press release, and NextCure assumes no obligation to update any forward-looking statements, except as required by law, even if expectations change.

Focus on Two Promising Programs

NC410 COMBO

- Early Clinical Responses in Ovarian & CRC
- Additional Clinical Data Expected 2024

LNCB74

- Differentiated B7-H4 ADC
- Collaboration with LigaChem Biosciences
- IND 2024

\$108 M - RUNWAY THROUGH 2H 2026

Advancing Our Prioritized Programs

PROGRAMS	TARGET	CELLS	DISCOVERY	PRECLINICAL	PHASE 1	PHASE 2	PHASE 3	NEXT MILESTONE
NC410 COMBO (Pembro)	LAIR-2	Extracellular Matrix	Ovarian					Ph1b Data 2H 2024
			Colorectal (CRC)				Ph1b Data 2Q 2024 ASCO
LNCB74 (ADC) Co-development with	B7-H4	Tumor Cells	Breast, Ova Endometria					IND 4Q 2024







PH1B DATA 2H 2024



PH1B DATA 2Q 2024 ASCO

NC410 COMBO

BUILDING ON CLINICAL RESPONSES & BIOMARKER OBSERVATIONS

DIFFERENTIATED APPROACH

Remodeling tumor architecture removing physical barrier and allowing T cells to kill tumors

LARGE UNMET NEEDS

Ovarian cancer Colorectal cancer

LAIR-2 FUSION



NC410 COMBO

Addressing Unmet Needs for Non-Responders



DEEP EXPERTISE

Extracellular matrix collagen drives tumor resistance

POTENTIALLY FIRST-IN-CLASS

Improved safety profile
Addresses tumor resistance

Leader in Understanding LAIR & Extracellular Matrix (ECM) Biology



Regulation of tumor immunity and immunotherapy by the tumor collagen extracellular matrix



Cancer immunotherapy by NC410, a LAIR-2 Fc protein blocking human LAIR-collagen interaction



Collagen Fragments Produced in Cancer Mediate T Cell Suppression Through Leukocyte-Associated Immunoglobulin-Like Receptor 1



A Phase 1b/2, open-label, safety, tolerability and efficacy study of NC410 plus pembrolizumab for participants with immune checkpoint inhibitor (ICI) refractory or MSS/MSI-low ICI naïve advanced or metastatic solid tumors



NC410 (LAIR-2-Fc Fusion Protein): Overcoming Clinical Limitations to Immunotherapy Through Targeting and Remodeling Tumor ECM



Targeting LAIR-1 abrogates neutrophil-mediated suppression of T cell responses in ovarian cancer microenvironment



Remodeling the tumor microenvironment via blockade of LAIR-1 and TGF-β signaling enables PD-L1-mediated tumor eradication

An Emerging Area of Interest for New Therapies

Overcoming tumor resistance by remodeling ECM to remove physical barrier and enhance T cell tumor killing



COMPLETED

- ✓ Safe & well tolerated
- ✓ No dose limiting toxicities
- ✓ Evidence of clinical activity in ovarian & colorectal

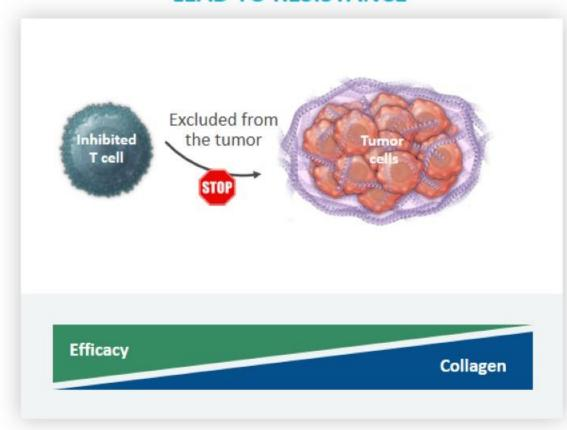
ONGOING

- Expansion of ovarian & colorectal cohorts
- 2024 anticipated data (ovarian n=~25; CRC: n=~40)
- Planning for Phase 2



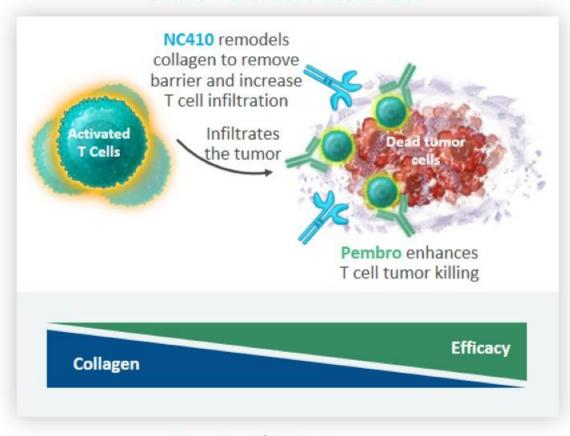
NC410 Combo: A Synergistic Approach to Breaking the Collagen Barrier and Enhancing Anti-Tumor Activity

COLLAGEN BUILDUP AND DENSITY LEAD TO RESISTANCE



Tumor cells proliferate and become resistant

ECM REMODELING LEADS TO GREATER ANTI-TUMOR FUNCTION



T cells kill the tumor



POPULATION

PD-(L)1 Naïve

DOSE & REGIMEN

100 mg NC410 Q2W 400 mg pembro Q6W 200 mg NC410 Q2W 400 mg pembro Q6W

FINDINGS TO DATE

ORR 42.8% (3/7)

DCR 42.8% (3/7)

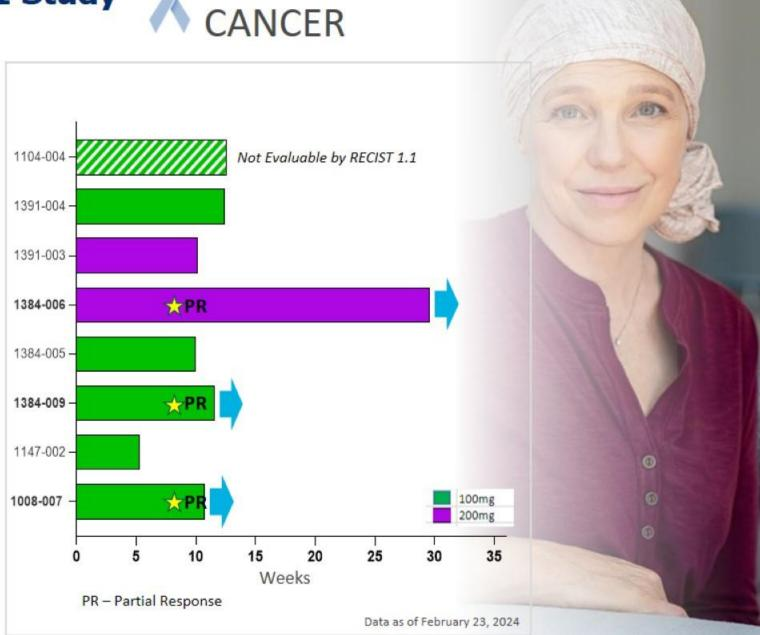
Biomarker evidence supporting mechanism of action

NEXT STEPS

Additional ~18 patients being added to confirm clinical activity

DATA EXPECTED

2H 2024

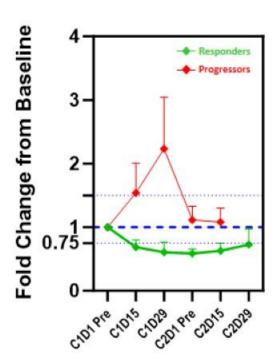


New Cure

Evidence of Peripheral Immune Modulation and TME Infiltration in Responders from Ovarian Cohort

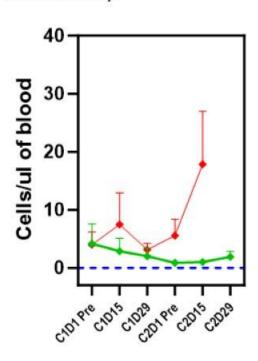
Decrease Granzyme Bexpressing CD8+ T cells

 Remodels ECM allowing effector immune cell infiltration into TME from periphery



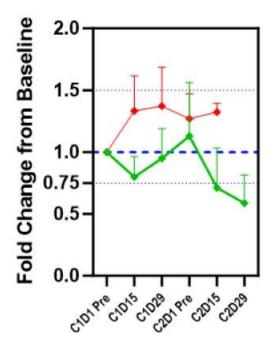
Decrease suppressive MDSCs

- Reduces suppressive effects
- Enhances activation of immune cells and anti-tumor activity



Decrease CCR7+ CD4+ T cells

 Induces chemokine guided migration of immune cells to TME



NC410 Combo Phase 1 Study



SD - Stable Disease ≥16 weeks

POPULATION

PD-(L)1 Naïve, MSS/MSI-L*, without Liver Metastasis

DOSE & REGIMEN

100 mg NC410 Q2W 400 mg pembro Q6W

FINDINGS TO DATE

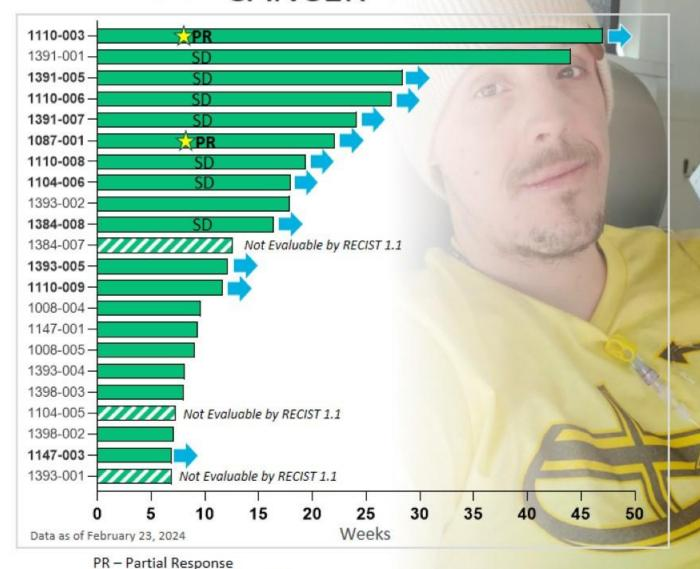
ORR 10.5% (2/19) DCR 47.3% (9/19) mPFS 8.1 months

NEXT STEPS

Follow additional ~20 patients to confirm clinical activity

DATA EXPECTED


2Q 2024



Nextoure 12

^{*}Microsatellite stable/microsatellite instability-low

NC410 Combo Timeline and Potential Catalysts



Opportunity

to Treat Large Unmet Needs





EARLY CLINICAL ACTIVITY

EXPANDING OVARIAN & CRC

ADDITIONAL CLINICAL DATA 2024

PLANNING FOR PH2









LNCB74

LEVERAGING OUR DEEP EXPERTISE IN B7-H4 AND COLLABORATION WITH LCB TO DEVELOP A DIFFERENTIATED THERAPEUTIC

IND 4Q 2024

NOVEL APPROACH

Unique antibody linker strategy

Co-development partnership

with LCB

PATIENT SELECTION STRATEGY

CLIA validated IHC biomarker assays

B7-H4 ADC



LNCB74

Differentiated ADC



DEEP EXPERTISE

Significant B7-H4 experience LCB's substantial ADC know-how

THERAPEUTIC POSITIONING

Improved safety and efficacy

B7-H4 is the Next Target of Interest in Women's Cancer



NextCure, LegoChem* join big-league rivals in antibody-drug conjugate race

*Currently known as LigaChemBio

Journal of Clinical Oncology Phase 1 study of SGN-B7H4V, a novel, investigational vedotin antibody-drug conjugate directed to B7-H4, in patients with advanced solid tumors (SGNB7H4V-001, trial in progress).



3810 First-in-human/phase I trial of HS-20089, a B7-H4 ADC, in patients with advanced solid tumors

Journal of Clinical Oncology* XMT-1660: A phase 1b trial of a B7-H4 targeted antibody drug conjugate (ADC) in breast, endometrial, and ovarian cancers.



Pfizer shuffles its deck post-Seagen

The group's B7-H4-targeting bispecific is out, in favour of Seagen's ADC.



Abstract 2947: Preclinical evaluation of a novel B7-H4 targeted antibody-drug conjugate AZD8205 as a single agent and in combination with novel PARP inhibitor and checkpoint blockade



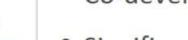
In 2nd big deal of the day, GSK inks \$1.4B pacy for Hansoh gynecology cancer asset

Deep Expertise in B7-H4

Next@ure

- Extensive publications
- Expertise in expression
- Repertoire of models
- Top-tier KOL collaborative network
- Validated patient selection assay





- Co-development partner since 2022
- Significant success advancing ADCs
- Differentiated linker technology



LNCB74

On Track for an IND Year-End 2024



COMPLETED

- ✓ Potent pre-clinical activity in vitro and in vivo
- ✓ Pilot tox study safe and tolerable
- ✓ Favorable pre-IND feedback from FDA

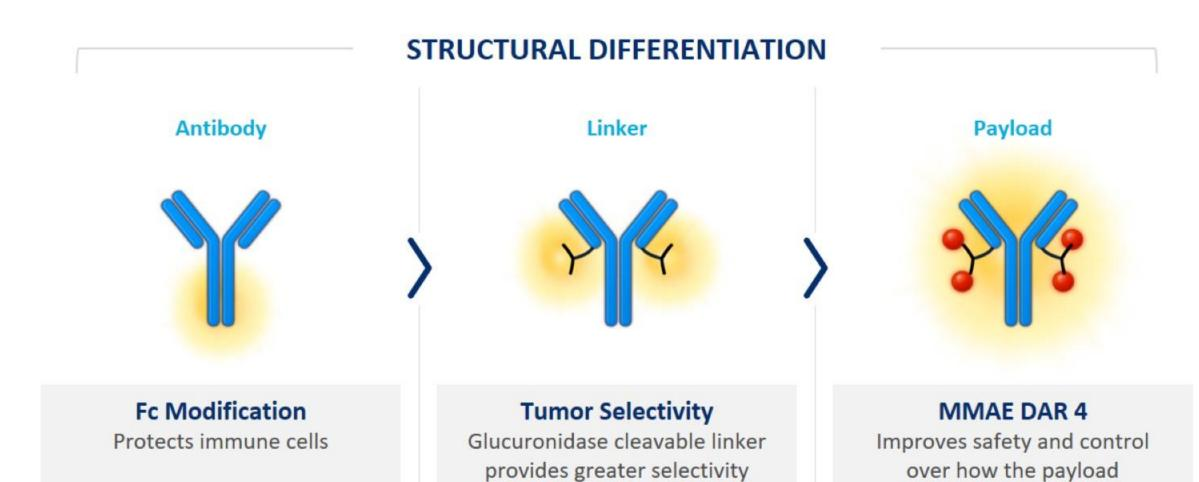
ONGOING

- Tox studies
- GMP manufacturing
- Planning for Ph1



is dispersed

LNCB74 Is an Anti-B7-H4 MMAE ADC

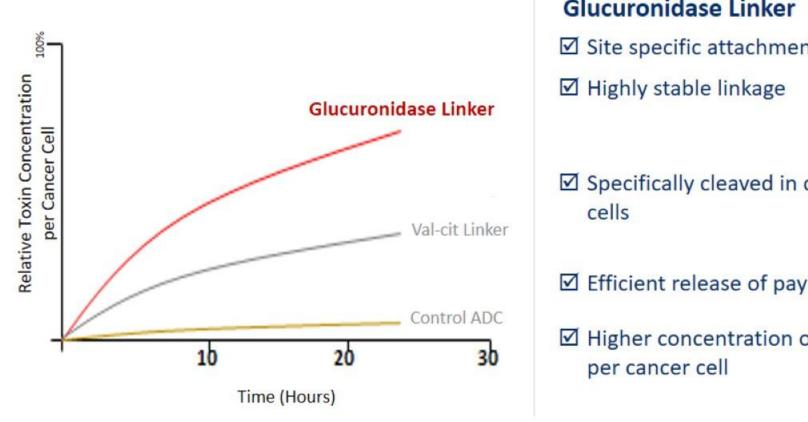


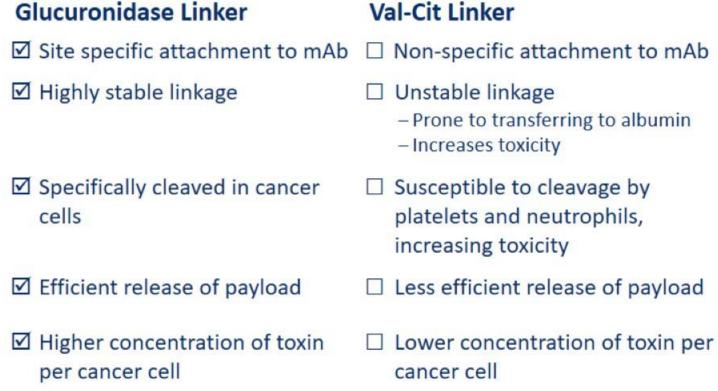
and specificity

Differentiating Glucuronidase & Other Linkers

	Bloodstream	Tissues	Cancer Cell	Bystander Effect		
Glucuronida	se Linker					
					Linker	Glucuronidase cleavable
3	Stable	No Toxicity			Payload	Tubulin inhibitor
					Conjugation	Site Specific
			 Efficient release of toxin Higher concentration 	Potent	DAR	4
Other Linkers	+ + Transfer to albumin			- Ment	Linker	Protease or esterase cleavable
36	Unstable	Toxicity		Brief	Payload	Tubulin or Topo-1 inhibitors
	Delegand by alexander 9 and the bill				Conjugation	Site Specific or cysteine
	Released by platelets & neutrophils +		• Inefficient release of toxion • Lower concentration	n Less potent	DAR	~4, 6, 8

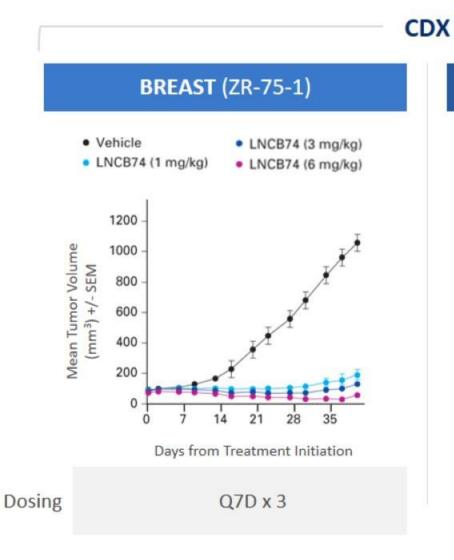
Key Differentiating Features of Glucuronidase Linkers





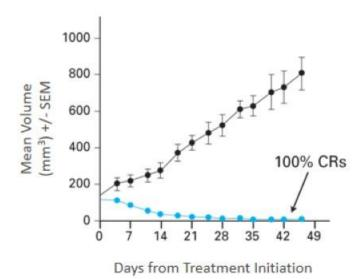
- Improved therapeutic index
- Higher efficacy
- Lower toxicity
- Less frequent dosing

LNCB74 Shows Potent Anti-Tumor Activity in CDX and PDX Models



OVARIAN (OVCAR-3-B7-H4-OE)

- No Treatment
- LNCB74 (6 mg/kg = 0.114 MMAE)

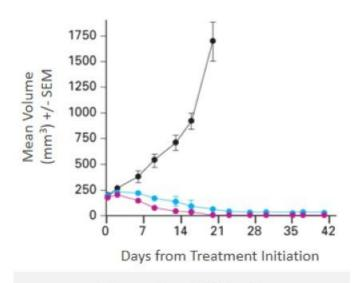


Single dose

TNBC (CTG-0012)

PDX

- No Treatment
- LNCB74 (1.5 mg/kg = 0.0275 MMAE)
- LNCB74 (4.5 mg/kg = 0.08 MMAE)



1.5 mg/kg: Q7D x 3

4.5 mg/kg: single dose

B7-H4 is a Validated ADC Target

	Seagen Pfizer	HANSOH PARTNERShip with	Next@ure \$ LCB		
Key Features	SGN-B7H4V	HS-20089	LNCB74		
ADC Design	 B7-H4 mAb Val-Cit cleavable linker MMAE DAR ~4 	 B7-H4 mAb Protease cleavable linker Exatecan (TOPO1 inhibitor) DAR 6 	 B7-H4 mAb Glucuronidase cleavable linker MMAE DAR 4 		
DLT	1.25 (N=1) or 1.5 mg/kg (N=2)	7.2 mg/kg (N=2)	Safe and tolerable up to 10 mg/kg*		
Common AEs	Neutropenia, peripheral sensory neuropathy, nausea, fatigue, anemia, dyspnea, hypotension, and pneumonia	Leukopenia, neutropenia, nausea, anemia, vomiting, fatigue, thrombocytopenia, increased ALT and AST, anorexia, and hyponatremia	No major toxicity observed		
RESPONSES	 Breast: 7 PR (N=25) Ovarian: 2 PR (N=15) Endometrial: 1 CR (N=16) 	 TNBC: 6 PR (N=16) Ovarian: 2 PR (N=3) 	• IND 4Q 2024		
Data Source	EVO 2023	ESM 2023	AAC R 2024		

^{*}Cyno tox study

Preclinical Development of LNCB74 is on Track

TOX STUDY				
Species	Cynomolgus			
Dose	4, 7 & 10 mg/kg			
Range	Q3W, i.v.			
Evaluation	Toxicology profiling, pathology, hematology, immunotoxicology			
Goal	Define starting dose			

	GMP MANUFACTURING
Y	Master cell bank generated
Y	Process development complete
Y	Antibody being manufactured
	Drug conjugation

LNCB74 Ph1 Monotherapy Study Plans







DOSE ESCALATION

- 5 dose cohorts
- Regimen Q3W
- N=15-45 subjects



Readout: Scans every 6 weeks
Endpoint: Safety

DOSE EXPANSION

- 2 dose cohorts
- 2 tumor types
- N=80 subjects
- Pre-treatment & on study biopsies



Readouts: Scans every 6 weeks

Endpoints: Safety and ORR



LNCB74 Timeline and Potential Catalysts



Opportunity

to Develop Differentiated B7-H4 ADC Therapeutic






IND

PH1 INITIATION

Programs Available for Partnering

PROGRAMS	TARGET	CELLS	DISCOVERY	PRECLINICAL	PHASE 1	PHASE 2	PHASE 3	NEXT MILESTONE
NC525	LAIR-1	Leukemia	Acute Myeloid	d Leukemia				Ph1a Data 4Q 2024
NC605	S15	Osteoclasts	Osteogenesis Imperfecta					Tox Studies
NC181	APOE4	Microglia & Neurons	Alzheimer's Disease					Master Cell Bank
FIND-ADC	New Targets	Tumor Cells	Oncology					Lead Selection

Anticipated 2024 Milestones



Next@ure

Advancing Innovative Medicines for Cancer



Differentiated **Programs**

ADCs

Treatments for Non-Responders

Nexteure

APPENDIX

1087-001 CRC: Partial Response 71% Reduction in Sum of Target Lesions

BASELINE - 9.15.2023

WEEK 9 - 11.20.2023

WEEK 18 - 1.19.2024

TARGET **LESION 1**

Right Axillary lymph node







TARGET LESION 2

Right Pelvic lymph node







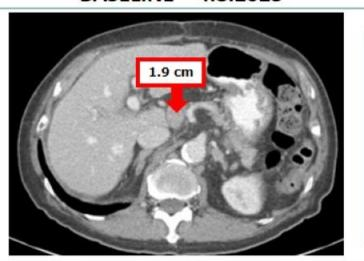
1110-003 CRC: Partial Response 59% Reduction in Sum of Target Lesions

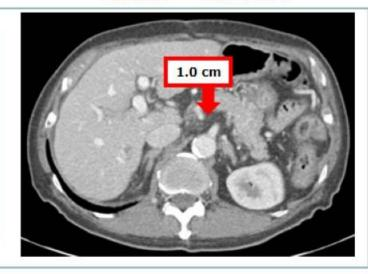
BASELINE - 4.8.2023

WEEK 9 - 6.20.2023



Gastrohepatic lymph node





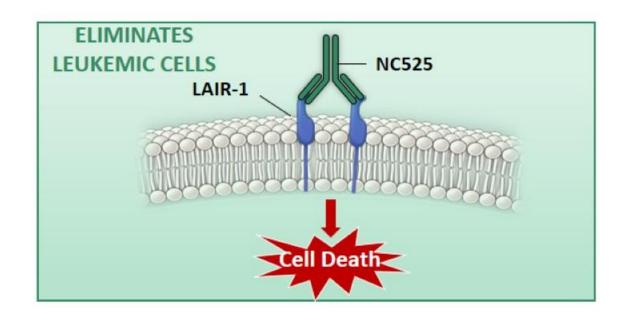


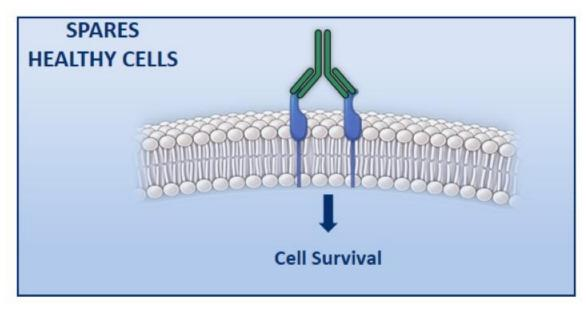
Paraaortic lymph node





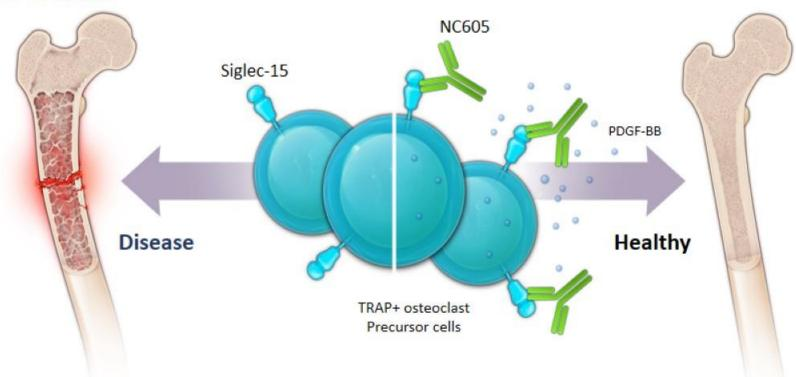
NC525 LAIR-1 MAB





- LAIR-1 is essential for AML development and cell survival
- Data defining MOA recently published (Lovewell RR et al., J Clin Invest 2023)
- Leukemia (AML)
- · High-risk myelodyplastic syndrome
- Chronic myelomonocytic leukemia
- Ph1 dose escalation study ongoing
- Phase 1a data 4Q 2024
- · Currently seeking partner

NC605 SIGLEC-15 MAB

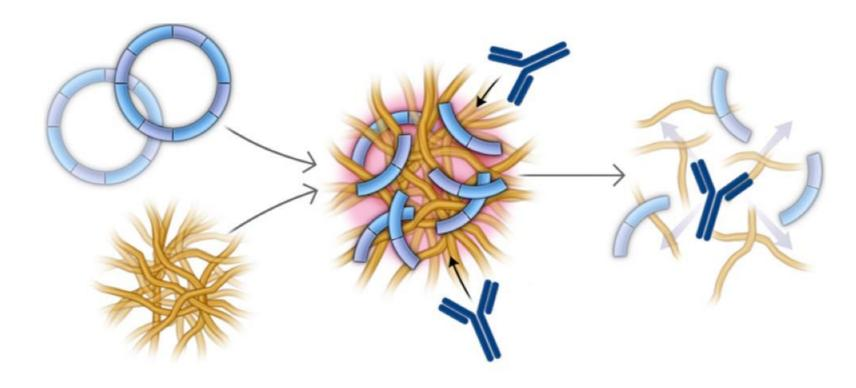


- Prevents bone loss
- Promotes bone formation
- Decreases fractures

- · Osteogenesis imperfecta
- Osteoporosis
- · Non-union fracture

- · Master cell bank available
- Initiating tox studies
- Currently seeking partner

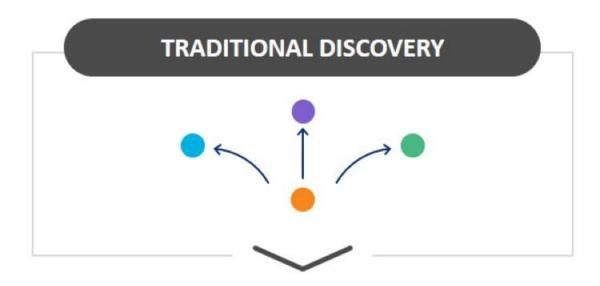
NC181 APOE4 MAB



- Reduces amyloid plaques
- Suppresses neuroinflammation
- Improves cerebrovascular function
- Alzheimer's disease
- Cerebral amyloid angiopathy (CAA)
- Parkinson's disease

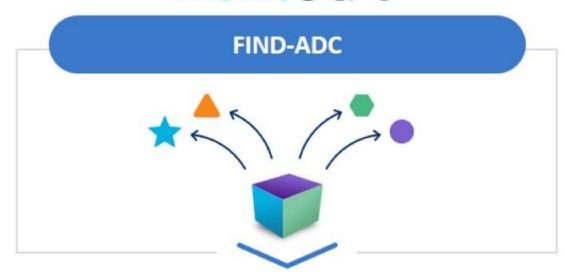
- Master cell bank being generated
- Currently seeking partner

FIND-ADCTM Technology Uniquely Unlocks New Targets for ADCs



Incremental payload and linker improvements to the **same pool of existing targets** (HER2, EGFR, FR α , TROP-2,CLDN18.2, BCMA, CD19)





Identifying new targets for ADCs that unlock novel products and value